Mapping the Future of Occupations: Transformative and Destructive Effects of New Digital Technologies on Jobs

Frank Fossen

Associate Professor a: Research Fellow b, ffossen@unr.edu

Alina Sorgner

Assistant Professor c; Research Fellow d; Research Affiliate b, asorgner@johncabot.edu

^a University of Nevada, 1664 N Virginia St, Reno, NV 89557, U.S.A.

^b Institute of Labor Economics (IZA), Schaumburg-Lippe-Straße 5-9, 53113 Bonn, Germany

^c John Cabot University, Via della Lungara, 233, 00165 Roma RM, Italy

^d Kiel Institute for the World Economy, Kiellinie 66, 24105 Kiel, Germany

Abstract

investigate the impact of new digital technologies upon occupations. We argue that these impacts may be both destructive and transformative. The destructive effects of digitalization substitute human labor, while transformative effects of digitalization complement it. We distinguish between four broad groups of occupations that differ with regard to the impact of digitalization upon them. "Rising star" occupations are characterized by the low destructive and high transformative effects of digitalization. In contrast,

"collapsing" occupations face a high risk of destructive effects. "Human terrain" occupations have low risks of both destructive and transformative digitalization, whereas "machine terrain" occupations are affected by both types. We analyze the differences between these four occupational groups in terms of the capabilities, which can be considered bottlenecks to computerization. The results help to identify which capabilities will be in demand and to what degree workers with different abilities can expect their occupations to be transformed in the digital era.

Keywords: digital technologies; digitalization; artificial intelligence; occupations; worker skills Citation: Fossen F., Sorgner A. (2019) Mapping the Future of Occupations: Transformative and Destructive Effects of New Digital Technologies on Jobs. Foresight and STI Governance, vol. 13, no 2, pp. 10-18. DOI: 10.17323/2500-2597.2019.2.10.18.

© 2019 by the authors. This article is an open access article distributed under the terms and conditions of the Creative Commons Attribution (CC BY) license (http://creativecommons.org/licenses/by/4.0/).

s the world of labor becomes increasingly digitized, many occupations face significant changs. On the one hand, these changes induce an increasing relative demand for certain skills that cannot be performed by digital machines. Demand also increases for skills that are necessary for interacting with digital technologies. On the other, occupations that require skills that can be substituted by these digital technologies may face a high risk of becoming obsolete. This paper presents a novel approach to conceptualizing the different effects of digitalization on occupations by arguing that occupations may be affected by transformative and destructive digitalization in distinct ways. We construct a map that illustrates the different impacts of digitalization upon occupations. We also analyze the composition of capabilities necessary in occupations that are affected by different aspects of digitalization to contribute to a better understanding of the skills that make workers more competitive in the digital era.

Previous studies that investigated the effects of digitalization on occupations mostly focused on the risk of the replacement of human workers by new digital technologies, that is, the destructive effects of digitalization. In particular, Frey and Osborne [Frey, Osborne, 2017] concluded that about 47 percent of the US labor force are currently in jobs that are highly likely to be replaced by machines in the next ten to twenty years. Other studies analyzing various countries largely confirm that new digital technologies are likely to replace a substantial share of the human workforce although the average risk of automation varies a lot across countries (see, e.g., [Arntz et al., 2017], for a study of OECD countries; [Manyika et al., 2017; *Chang, Huynh*, 2016], for an analysis of ASEAN countries, and [Sorgner et al., 2017], for an analysis of selected G20 countries).

Evidence on the *transformative effects* of digital technologies on occupations is, however, scarce. Felten et al. [*Felten et al.*, 2018] developed a measure of advances in artificial intelligence that they link to abilities and occupations. Such transformative effects suggest that an occupation will experience substantial changes, including changes in the skill requirements for individuals working in this occupation, but machines will not necessarily replace the human workers (e.g., [*Brynjolfsson et al.*, 2018]). The transformative effects of digitalization might also be related to stronger human-machine interactions (e.g., working with robots, applying AI to solve job-related tasks, etc.).

In this paper, we argue that digitalization impacts occupations in a gradual, two-dimensional way, rather than being either destructive or transformative. Indeed, the results of our empirical analysis suggest that about 75% of the employees in the United States are affected by either destructive or transformative digitalization, but not both, while the remaining 25% are affected by both digitalization types or virtually unaffected by any type of digitalization. We also analyze the differences in skill requirements between occupations differently affected by digitalization.

Transformative and Destructive Effects of Digitalization on Occupations


Previous studies have mainly focused on the destructive effects of digitalization, that is, the probability that human workers can be replaced by machines (e.g., [*Brynjolfsson, McAfee*, 2014; *Acemoglu, Restrepo*, 2019]). This literature finds that large shares of the workforce in the United States are active in occupations that either face a very high or a very low risk of destructive digitalization, while only a rather small share of workers are found in occupations that face a mid-level risk [*Frey, Osborne*, 2017].

In contrast, the transformative effects of digitalization, i.e., the extent to which digitalization will affect occupations without necessarily replacing human workers, received much less attention in the literature. Such transformative effects of digitalization may change the way people work in their occupation or occupational content, with a tendency to make human workers more productive. Usually, transformative digitalization is discussed in connection with the complementary effects of technology, that is, when there are extensive human-machine interactions [*Autor*, 2015].

It appears that destructive and transformative digitalization has already begun to impact labor markets, but they do so in different ways. In their analysis of labor market transitions in the United States, Fossen and Sorgner [*Fossen, Sorgner,* 2019] demonstrate that destructive digitalization triggers individual transitions into unemployment and unincorporated, necessity-driven entrepreneurship, whereas transformative digitalization facilitates incorporated, opportunitydriven entrepreneurship. A study by Sorgner [*Sorgner,* 2017], which focuses on the impacts of destructive digitalization on individual labor market transitions in Germany, arrives at similar results.

It is plausible to assume that occupations are not affected by digitalization in a purely destructive or transformative way. Instead, occupations rather differ from each other *gradually* in terms of digitalization's impact on them, thus, implying that an occupation might face different levels of transformative and destructive risks at the same time.

Figure 1 demonstrates this idea visually by plotting all occupations on a two-dimensional chart where the horizontal axis represents destructive effects and the vertical axis represents the transformative effects of digitalization on occupations. In this way, all occupations can be divided into four major groups that describe the extent to which an occupation is affected by both transformative and destructive digitalization. The group "rising stars" in Quadrant I consists of occupations upon which transformative digitalization has a high impact, but in these occupations, this



does not lead to the replacement of human workers, so the risk of destructive digitalization is low. These occupations are facing significant changes in terms of work processes due to digitalization and, consequently, in terms of skill requirements. However, not all tasks performed in these occupations can be taken over by machines. Therefore, human workers are not at risk of replacement, only the division of labor between humans and machines is changing. Individuals working in these occupations will need a high level of flexibility to be able to adjust to rapid changes in their occupations. It is also likely that there is great need for acquiring further qualification in such occupations.

The group "machine terrain" in Quadrant II consists of occupations that are characterized by high transformative and destructive impacts of digitalization simultaneously, which means that these occupations are transformed due to digital technologies in ways that could make human workers obsolete. The main difference between the occupations in the group "machine terrain" and those in the group "rising stars" is that digitalization transforms the work content of the "machine terrain" occupations in a more radical way, such that there remains almost no need for human workers.

Individuals in occupations that are part of the "human terrain" group (Quadrant III) are rather unlikely to be replaced by machines (low destructive digitalization effects). At the same time, digital technologies do not exert much transformative influence on these occupations either. Thus, it can be assumed that individuals in these occupations possess skills that cannot currently be performed by machines and there is little need for human-machine interactions in such occupations. Moreover, the progress in new digital technologies designed to overcome these bottlenecks in computerization might be relatively slow. Manual, non-routine tasks, especially those that need to be performed in unstructured environments, possibly constitute a major part of the tasks in these occupations.

Finally, the "collapsing" occupations (Quadrant IV) are occupations that face a high risk of destructive digitalization, in which there will be little need for "human" skills. In the future, it will be possible to automate these occupations nearly completely without even transforming the occupations substantially. These occupations are likely to consist of manual and cognitive routine tasks. The computerization of occupational tasks is rather straightforward in "collapsing" occupations.

To summarize, the four groups of occupations can be distinguished by the level of digitalization's impact, which can be either destructive, transformative, or both. It is also very likely that the groups are different concerning the skills of individuals working in these occupations. In the following empirical sections, we categorize occupations into the groups and analyze the differences between them.

Data

Measures of the Impact of Digitalization on Occupations

To map occupations according to the impact of digitalization, we use two measures of occupational susceptibility to digitalization that we interpret as destructive and transformative impacts. To measure destructive digitalization, we use computerization risks of occupations estimated by [Frey, Osborne, 2017]. The measure captures the risk of the replacement of human workers by machines in the next 10-20 years based on expert judgments and selected characteristics of occupations from the O*Net database compiled by the US Department of Labor.¹ In a first step, technology experts provided their estimates for 71 occupations concerning their susceptibility to automation in the next 20 years. In a second step, this list of hand-classified occupations was used as a training dataset for a machine learning algorithm that classified the remaining occupations in the O*Net database based on the job requirements identified as computerization bottlenecks.

As in [*Fossen, Sorgner,* 2019], we use a measure of past advances in AI developed by [*Felten et al.,* 2018] as an indicator for transformative digitalization. This measure is based on the AI Progress Measurement dataset provided by the Electronic Frontier Foundation (EFF) in combination with O*Net occupational data. In contrast to the measure of destructive computerization that predicts future developments, the measure of transformative digitalization is based on past developments (2010-2015) in 16 categories of AI.²

¹ O*Net is a database of quantitative indicators of occupational requirements, workforce characteristics, and occupation-specific information in the United States.

 $^{^{\}rm 2}\,$ Categories of AI are, for example, image recognition, speech recognition, and translation, among others.

Computerization bottleneck	O*Net variable	ottlenecks and Corresponding Variables from O*Net O*Net description			
Perception and manipulation	Finger dexterity	The ability to make precisely coordinated movements of the fingers of one or both hands to grasp, manipulate, or assemble very small objects.			
	Manual dexterity	The ability to quickly move your hand, your hand together with your arm, or your two hands to grasp, manipulate, or assemble objects.			
	Cramped work space, awkward positions	How often does this job require working in cramped work spaces that requires getting into awkward positions?			
Creative intelligence	Originality	The ability to come up with unusual or clever ideas about a given topic or situation, or to develop creative ways to solve a problem.			
Social intelligence	Social perceptiveness	Being aware of others' reactions and understanding why they react as they o			
	Negotiation	Bringing others together and trying to reconcile differences.			
	Persuasion	Persuading others to change their minds or behavior.			
	Assisting and caring for others	Providing personal assistance, medical attention, emotional support, or other personal care to others such as coworkers, customers, or patients.			

We do not use this variable in our analysis because it is coded as "irrelevant" for more than half of the occupations in O*Net.

Source: compiled by the authors..

These AI categories are linked to 52 distinct abilities that O*Net uses to describe job requirements. This way, the authors estimated progress scores in AI performance for each occupation.

Both measures of destructive and transformative digitalization are available at the 6-digit code level of the System of Occupational Classification (SOC). For 751 occupations from O*Net, we were able to merge both the measures of the computerization probability and of advances in AI.

Occupation-Specific Characteristics

Our measures of occupation-specific characteristics that we use to describe the occupations also stem from the O*Net database. We use O*Net variables corresponding to the bottlenecks to computerization, as defined by [*Frey, Osborne,* 2017]. These authors identify three broad areas of capabilities that are particularly difficult for machines: perception and manipulation, creativity, and social intelligence. Table 1 lists and describes these variables. We assume that these occupational characteristics are the most important for distinguishing between the four groups of occupations that differ with regard to the impact of digitalization, since they represent capabilities that are likely to be in high demand in the future due to their low susceptibility to digitalization.

Results

Descriptive Statistics for Digitalization Impact Measures

Descriptive statistics of both measures of digitalization are shown in Table 2. The destructive digitalization measure takes values between 0 and 1, reflecting its probabilistic nature. The transformative measure is an index that takes positive values but does not allow for straightforward interpretation. Larger values of this measure indicate more pronounced advances in AI in a particular occupation, which we interpret in terms of the stronger transformative impact of digitalization upon that occupation.

We argue that both digitalization measures capture different impacts on occupations. This is supported by Figures 2 and 3, which show the distributions of the measures of destructive and transformative digitalization, respectively. The measure of destructive digitalization, which is operationalized by the computerization probabilities, has a pronounced U-shaped distribution suggesting that a large share of all occupations face either a very high or a very low risk of destructive computerization (Figure 2). The share of occupations with middling levels of computerization risk is rather low. At the same time, our measure of transformative digitalization, which is operationalized as advances in AI, has a well-pronounced bell-shaped distribution (Figure 3). This means that a large share of all occupations face moderate levels of transformation due to digitalization, while only few occupations face a very strong risk of transformative digitalization or will remain almost unaffected. However, there are several occupations in our sample (airline pilots, air traffic controllers, surgeons, and physicians) with impact scores of transformative digitalization that are more than three standard deviations above the population mean. Indeed, these occupations face a very strong impact from transformative digitalization, but they are unlikely to disappear, since the destructive digitalization risk for these occupations is very low to moderate. Last but not least, a large negative correlation coefficient between both digitalization measures

Table 2. Descriptive Statistics of Digitalization Measures						
Impact of digitalization:	Destructive digitalization	Transformative digitalization				
Operationalization:	Computerization probabilities [Frey, Osborne, 2017]	Advances in AI [<i>Felten et al.</i> , 2018]				
Mean	0.579	3.170				
Median	0.690	3.164				
Standard deviation	0.371	0.706				
Minimum	0.003	1.417				
Maximum	0.990	6.537				
Number of observations	751	751				
<i>Note:</i> Values reported are weighted by the employment in each occupation in the United States.						

Source: compiled by the authors.

 $(\rho = -0.48)$ further reflects that our measures capture different aspects of digitalization.

Mapping the Effects of Digitalization on Occupations

In this section, we map occupations according to the expected impact the new wave of digitalization will have upon them. We also describe the four major groups of occupations with respect to required capabilities, as outlined above.

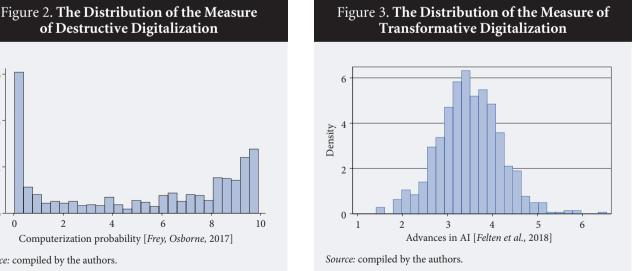
Figure 4 shows our mapping of the occupations using the measures of destructive and transformative digitalization. We split the chart area into four quadrants at the median values of the two measures, weighted by US employment in the occupations (Table 2). The

of Destructive Digitalization Density 2 0 0 8 10 4 6 Computerization probability [Frey, Osborne, 2017]

Source: compiled by the authors.

majority of occupations fall either into the group "rising stars" or "collapsing" occupations, and thus, they face either high levels of transformative digitalization or they are severely affected by destructive digitalization, but not both. This is not very surprising given the strong negative correlation between the destructive and transformative digitalization measures. This observation is also compatible with the previous literature that discusses substitutive and complementary effects of digitalization on labor markets. However, there are also many occupations on the map that are strongly affected by both digitalization types ("machine terrain" occupations) or that are not affected by digitalization in any significant way ("human terrain" occupations). This result suggests that digitalization cannot be viewed as impacting occupations in an either destructive or transformative way. Rather, digitalization should be considered as having more gradual and complex effects upon occupations. While we suggest differentiating between the two dimensions here, future research might identify even more relevant dimensions.

Figure 4 further illustrates the employment shares in each quadrant that are indicated by the size of the bubbles, each of which represents one of 751 occupations. Employment shares are highest in the "rising stars" group (37% of total employment in the United States) and the "collapsing" occupations group (38%), while 11% of the workforce are employed in "machine terrain" occupations and 12% in "human terrain" occupations.³ Table 3 lists occupations with more than one million employees and those with very large or very low scores in the measure of advances in AI. These occupations are labeled in Figure 4 using the same occupation identification numbers as in the table.



There is also a tiny share of employment (about 1%) in occupations that have the weighted median level of computerization probabilities (destructive digitalization impact), and thus, we did not assign them to any quadrant. These occupations are housekeepers and painters of transportation equipment (both between "human terrain" and "collapsing occupations"), as well as light truck or delivery services drivers (at the intersection of lines representing median values of both digitalization measures).

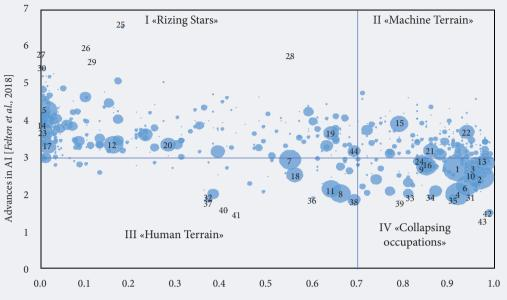


Figure 4. A Map of Effects of Digitalization on Occupations



Note. Each bubble represents one occupation. The size of the bubbles reflects total US employment in the occupations. The horizontal and vertical lines represent median values of both measures of digitalization, weighted by employment. The map shows occupational identification numbers for selected occupations: occupations with employment of more than 1 million, occupations with very large or very low scores in advances in AI, and the occupation closest to the median scores of both digitalization measures. Table 3 provides details on these occupations.

Source: compiled by the authors.

In the next step, we analyzed the characteristics of the occupations in each quadrant. Specifically, we analyzed the level of capabilities needed in the occupations that currently constitute computerization bottlenecks, and thus, cannot be performed well by machines. We use the eight occupational characteristics that have been identified as computerization bottlenecks by [*Frey, Osborne,* 2017].

Table 4 shows the average required levels of each computerization bottleneck capability for the occupations in each quadrant. Values marked in boldface represent an above-average level as compared to the full sample. This table clearly demonstrates that "rising stars" occupations require above-average levels in almost all capabilities that currently constitute automation bottlenecks, and the level of these capabilities is below average in "collapsing" occupations. The only skill, for which we find an opposite result, is manual dexterity. Manual dexterity seems to be less important for "rising star" occupations than for collapsing occupations. This is probably due to recent developments in the technologies of Industry 4.0, in particular, industrial robots that achieve high levels of manual dexterity, which are comparable to those of humans. A sample of "collapsing" occupations can be found in the manufacturing sector, such as electromechanical equipment assemblers, but also in services, such as fast food preparation workers and waiters.

Occupations in the group "machine terrain" that face high impacts of both destructive and transformative digitalization show above-average levels of such capabilities as working in a cramped workspace, manual dexterity, and finger dexterity. A typical occupation in this group is the occupation of heavy and tractortrailer truck drivers, which demands manual skills and is performed in unstructured environments. This occupation is likely to be replaced by machines in the future, because it faces strong transformation due to AI that allows for the development of self-driving vehicles. A less typical occupation in this group is executive secretaries and executive administrative assistants, who possess many characteristics of the "rising stars" occupations, such as above-average levels of social perceptiveness, assisting and caring for others, persuasion, and originality. However, due to the very strong transformative impact of AI, in particular, in areas of voice recognition and text recognition, these occupations face the risk of replacement in the future. An example of this development is the already existing AI scheduling assistant Amy, which is able to independently schedule meetings and communicate with humans.⁴ Thus, "machine terrain" occupations

⁴ https://x.ai/

Occ. ID (Fig. 4)	SOC code	SOC label	Advances in AI score	Compu- terization prob.	Total employ- ment	Quadrant
		Occupations with U.S. employment exceed	ling one mill	ion		·
1	41-2031	Retail Salespersons	2.717	0.92	4 155 190	IV
2	41-2011	Cashiers	2.472	0.97	3 354 170	IV
3	43-9061	Office Clerks, General	2.644	0.96	2 789 590	IV
1	35-3021	Combined Food Prep. & Serving Workers, Incl. Fast Food	2.018	0.92	2 692 170	IV
5	29-1141	Registered Nurses	4.267	0.01	2 655 020	Ι
5	35-3031	Waiters and Waitresses	2.232	0.94	2 244 480	IV
7	43-4051	Customer Service Representatives	2.939	0.55	2 146 120	III
3	37-2011	Janitors & Cleaners, Except Maids and Housekeeping	2.031	0.66	2 058 610	III
)	53-7062	Laborers & Freight, Stock, & Material Movers	2.775	0.85	2 024 180	IV
10	43-6014	Secretaries & Admin. Assist., Except Legal, Medical, and Executive	2.580	0.96	1 841 020	IV
1	43-5081	Stock Clerks and Order Fillers	2.155	0.64	1 795 970	III
2	11-1021	General and Operations Managers	3.352	0.16	1 708 080	Ι
.3	43-3031	Bookkeeping, Accounting, and Auditing Clerks	2.848	0.98	1 675 250	IV
4	25-2021	Elementary School Teachers, Except Special Educ.	3.734	0.00	1 485 600	Ι
15	53-3032	Heavy and Tractor-Trailer Truck Drivers	3.918	0.79	1 466 740	II
16	41-4012	Sales Rep., Wholesale & Manuf., Except Techn. Prod.	2.788	0.85	1 367 210	IV
17	43-1011	First-Line Supervisors of Office & Admin. Support Workers	3.307	0.01	1 359 950	Ι
.8	25-9041	Teacher Assistants	2.539	0.56	1 249 380	III
.9	49-9071	Maintenance and Repair Workers, General	3.668	0.64	1 217 820	Ι
20	41-1011	First-Line Supervisors of Retail Sales Workers	3.358	0.28	1 172 070	Ι
21	43-6011	Executive Secretaries & Executive Admin. Assistants	3.194	0.86	1 132 070	II
22	13-2011	Accountants and Auditors	3.698	0.94	1 072 490	II
23	25-2031	Secondary School Teachers, Except Special & Techn. Educ.	3.601	0.01	1 053 140	Ι
24	33-9032	Security Guards	2.897	0.84	1 006 880	IV
		Occupations with highest scores in adv	ances in AI			
25	53-2011	Airline Pilots, Copilots, and Flight Engineers	6.537	0.18	68 580	Ι
26	19-2012	Physicists	5.907	0.10	16 860	Ι
27	29-1067	Surgeons	5.780	0.00	43 230	Ι
28	53-2012	Commercial Pilots	5.682	0.55	29 900	Ι
29	53-2021	Air Traffic Controllers	5.680	0.11	23 970	Ι
30	29-1021	Dentists, General	5.414	0.00	87 700	Ι
Occupations with lowest scores in advances in AI						
31	39-5092	Manicurists and Pedicurists	1.972	0.95	51 990	IV
32	39-4021	Funeral Attendants	1.953	0.37	29 810	III
33	51-6021	Pressers, Textile, Garment, and Related Materials	1.942	0.81	56 600	IV
34	35-3041	Food Servers, Nonrestaurant	1.939	0.86	205 330	IV
35	35-9011	Dining Room Attendants & Bartender Helpers	1.896	0.91	390 920	IV
86	51-3023	Slaughterers and Meat Packers	1.896	0.60	88 500	III
57	53-7061	Cleaners of Vehicles and Equipment	1.864	0.37	288 110	III
8	37-2012	Maids and Housekeeping Cleaners	1.849	0.69	865 960	-
9	39-5093	Shampooers	1.839	0.79	14 220	IV
ł0	45-2041	Graders and Sorters, Agricultural Products	1.572	0.41	38 950	III
1	39-3093	Locker Room, Coatroom & Dressing Room Attendants	1.515	0.43	17 280	III
12	41-9041	Telemarketers	1.510	0.99	288 760	IV
13	41-9012	Models	1.417	0.98	1020	IV
		Occupation with median score in advances in AI a	1			•

Notes. The 1st quadrant contains "rising stars" occupations; the 2nd quadrant contains "machine terrain" occupations; the 3rd quadrant contains "human terrain occupations", and the 4th quadrant contains "collapsing" occupations. The advances in AI are adopted from [*Felten et al.*, 2018] and the computerization probabilities from [*Frey, Osborne*, 2017].

Source: compiled by the authors.

 Table 4. Digitalization Impacts and Computerization Bottlenecks of Occupations by Quadrants

Occupational group	"Rising stars"	"Machine terrain"	"Human terrain"	"Collapsing occupations"	Total				
Quadrant	Q1	Q2	Q3	Q4					
Digitalization measures									
Advances in AI [Felten et al., 2018]	3.817	3.562	2.581	2.61	3.17				
Computerization prob. [Frey, Osborne, 2017]	0.186	0.865	0.477	0.916	0.579				
Computerization bottlenecks									
Finger Dexterity	35.959	40.280	33.002	34.157	35.359				
Manual Dexterity	23.013	35.913	25.143	30.744	27.832				
Cramped Work Space	22.580	33.128	22.882	17.883	22.172				
Originality	47.134	34.973	32.516	30.634	37.501				
Social Perceptiveness	51.154	38.138	40.148	37.994	43.163				
Negotiation	43.228	32.274	31.706	32.369	36.281				
Persuasion	46.133	34.616	35.193	34.408	38.88				
Assist. & caring for others	49.183	38.703	46.508	37.087	42.972				
US employment	44 948 480	13 736 680	14 150 910	46 584 950	121 110 540				
Share of US employment (%)	37	11	12	38	100.00				

Note: The table reports on the mean characteristics of occupations weighted by US employment in the occupations. The shares of the occupations in the four quadrants do not add up to 100% because occupations that lie exactly on the split lines are not assigned to any quadrant. Boldface values are above the weighted average values for the total sample.

Source: compiled by the authors.

are different from "collapsing" occupations in that these occupations more strongly rely on non-routine manual and cognitive skills while their content faces strong transformation. For example, secretaries and administrative assistants below the executive level can be replaced by machines with less transformation of the tasks and therefore belong to the "collapsing" group. Moreover, "machine terrain" occupations are different from the "rising star" occupations in that they more strongly rely on (non-routine) skills that can be performed by new digital technologies thus making human workers in them increasingly redundant.

Last but not least, the "human terrain" occupations require above-average capability levels of "assisting and caring for others" and working in a "cramped workspace", while they have below-average levels for other computerization bottlenecks. Sample occupations in this group are, for instance, teacher assistants, customer service representatives, and funeral attendants, among others. Both digitalization impacts, transformative and destructive, are relatively low in these occupations.

In sum, the capabilities representing computerization bottlenecks are prevalent in the "rising star" occupations, whereas they are relatively unimportant in the "collapsing" occupations. "Machine terrain" occupations seem to rely more strongly on non-routine manual skills, such as manual and finger dexterity, which can potentially be automated in the future through significant transformations, while the automation bottleneck of "assisting and caring for others" requires human workers in "human terrain" occupations in the foreseeable future.

Conclusions

This paper conceptualizes the effects of the new wave of digitalization on occupations by proposing a map of occupations that differ from each other in terms of the impact level of destructive and transformative digitalization. While transformative digitalization changes the content of occupations without necessarily replacing human workers, destructive digitalization may make human workers obsolete, without necessarily transforming occupations. Mapping occupations in this way allows us to distinguish between four major groups of occupations, which we entitled "rising stars", "machine terrain", "human terrain", and "collapsing" occupations.

This distinction proves to be meaningful in the empirical analysis, which reveals that a substantial share of occupations that employ about 75% of the US workforce face either a high transformative, but low destructive impact of digitalization, or vice versa (each group accounts for about 37-38% of total employment in the United States). A key difference between "rising stars" and "collapsing" occupations is that the former require higher levels of creative and social intelligence. Therefore, human workers cannot be replaced in these occupations in the near future and will work together with new AI technologies in transformed occupations, in contrast to the "collapsing" occupations, which require fewer of these skills and can therefore be more easily replaced by machines. Workers in the "rising stars" occupations will have to cope with substantial changes in their occupations, probably by means of acquiring further qualifications in order to remain competitive, even if the risk of replacement by machines is relatively low.

New Technologies and Future of Jobs

Workers in "collapsing" occupations may need requalification to avoid potential unemployment.

Another substantial part of occupations, employing about 11% of workers, are confronted with the significant transformation of their occupational content due to AI, which puts these workers at risk of becoming redundant. Many of these occupations are characterized by relatively high levels of manual skills. Although workers in "machine terrain" occupations might also need to obtain further qualification to face the transformative changes in their current occupations, in the long run these workers might need to re-qualify themselves, since the risk of replacement is high. Last but not least, about 12% of workers are employed in "human terrain" occupations that remain largely unaffected by digitalization. Their workplaces appear to be rather secure from the destructive effects of digitalization, but they do not seem to benefit directly from transformative digitalization that makes human workers more productive in their jobs. One of the key capabilities in these jobs is assisting and caring for others.

We thank Conor Hargrove for his excellent research assistance. Frank Fossen thanks the Ewing Marion Kauffman Foundation for their financial support of this research project. The contents of this publication are solely the responsibility of the authors.

References

- Acemoglu D., Restrepo P. (2019) *The Wrong Kind of AI? Artificial Intelligence and the Future of Labor Demand* (IZA Discussion Paper 12292), Bonn: Institute of Labor Economics.
- Arntz M., Gregory T., Zierahn U. (2017) Revisiting the Risk of Automation. Economics Letters, vol. 159, pp. 157-160.
- Autor D.H. (2015) Why Are There Still So Many Jobs? The History and Future of Workplace Automation. *Journal of Economic Perspectives*, vol. 29, no 3, pp. 3–30.
- Brynjolfsson E., McAfee A. (2014) *The Second Machine Age: Work, Progress, and Prosperity in a Time of Brilliant Technologies* (1st ed.), New York: W. W. Norton & Company.
- Brynjolfsson E., Mitchell T., Rock D. (2018) What Can Machines Learn and What Does It Mean for Occupations and the Economy? American Economic Association Papers and Proceedings, vol. 108, pp. 43–47.
- Chang J.-H., Huynh P. (2016) ASEAN in Transformation: The Future of Jobs at Risk of Automation (Bureau for Employers' Activities Working Paper no 9), Geneva: International Labour Organization.
- Felten E.W., Raj M., Seamans R. (2018) A Method to Link Advances in Artificial Intelligence to Occupational Abilities. *American Economic Association Papers and Proceedings*, vol. 108, pp. 54–57.
- Fossen F.M., Sorgner A. (2019) New Digital Technologies and Heterogeneous Employment and Wage Dynamics in the United States: Evidence from Individual-level Data (IZA Discussion Paper 12242), Bonn: Institute of Labor Economics.
- Frey C.B., Osborne M.A. (2017) The Future of Employment: How Susceptible Are Jobs to Computerization? *Technological Forecasting and Social Change*, vol. 114, pp. 254–280.
- Manyika J., Lund S., Chui M., Bughin J., Woetzel J., Batra P., Ko R., Sanghvi S. (2017) *Jobs Lost, Jobs Gained: Workforce Transitions in a Time of Automation*, New York: McKinsey Global Institute.
- Sorgner A. (2017) Jobs at Risk!? Effects of Automation of Jobs on Occupational Mobility. *Foresight and STI Governance*, vol. 11, no 3, pp. 37–48. DOI: 10.17323/2500-2597.2017.3.37.48.
- Sorgner A., Bode E., Krieger-Boden C. (2017) *The Effects of Digitalization on Gender Equality in the G20 Economies* (E-book), Kiel: Kiel Institute for the World Economy. Available at: https://www.ifw-kiel.de/pub/e-books/digital_women-final_report.pdf, accessed 25.04.2019.